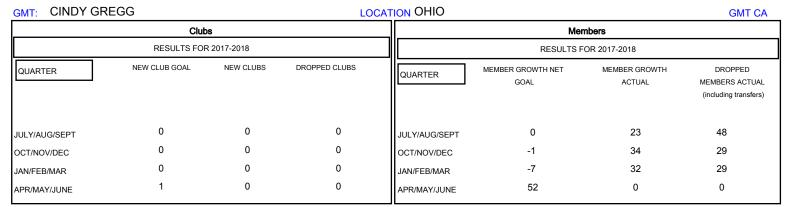
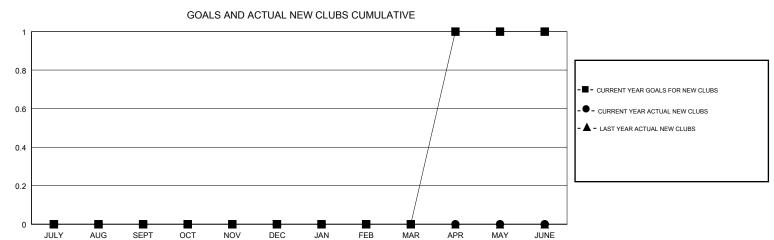


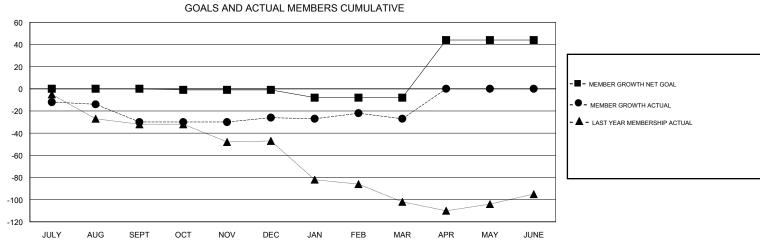
MONTHLY MEMBERSHIP PROGRESS REPORT

District 13 OH4

Results as of: 03/31/2018







DROPPED CLUBS: 0 DROPPED MEMBERS		27 CLUBS OF 61 ADDED 1 OR MORE NEW MEMBERS	GENDER DISTRIBUTION MALE 1,106 (68.57%) FEMALE 507 (31.43%) Women Percentage Fiscal Year Goal: 31%	
DECEASED	22	CLICK HERE FOR CUMULATIVE MEMBERSHIP DATA	TOTAL FAMILY UNIT MEMBERS	274
CLUB CANCELLED OTHER	0 84		FAMILY MEMBERS PAYING HALF	140
TOTAL	106			